

X-ray Inspection **IX-EN Series** 

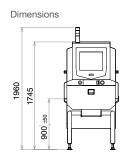


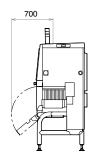
# IX-EN-2463

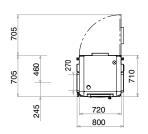
### Latest X-ray inspection technology offers an easy investment choice to entry level users

Using the latest in X-ray technology, this system is the most affordable choice for ensuring product quality. This model is most purposeful in handling light, thin products, possessing the required sensitivity to accurately detect faults and contaminants.

- ▲ Reliable inspections suitable for uniform products
- ▲ Easy to set up and integrate into your production line
- ▲ User-friendly 15" touch screen control







Specifications		IX-EN-2463
Tunnel aperture	Width	240mm
	Height	150mm
Construction	Material	SUS304 (Polished surface)
	IP Rate	Conveyor chamber: IP66 / Enclosure: IP54 (IP65, option) (*1)
Machine dimensions		800mm(L) x 710mm(W) x 1745mm(H) (*2) (Floor to Signal Tower: 1960mm)
Machine weight		250kg
Conveyor	Dimensions	800mm(L) x 270mm(W) (1800mm optional (L))
	Belt height	900mm +/- 50mm (*3)
	Speed	10-60m/min (optional 90m/min) (*4)
	Loaded weight	5kg (higher weight is optional) (*4)
Product length		20~450mm (optional 1000mm) (*5)
Minimum spacing between products		30mm (*5)
Power supply		Single phase: AC200-240V 50/60Hz 450W (*6)
X-ray	Tube voltage	30/35/40/45/50kV
	Tube current	1mA
	Output	Max: 50W
Line sensor		0.4mm
X-ray protection		Protective curtains (*7)
X-ray emissions		Machine meets local regulations
Working environment	Temperature	0-33°C (*8)
	Humidity	30-85%RH

Ishida Europe pursues a policy of continual improvement due to technical development. We therefore reserve the right to deviate from information and specifications in this publication without notice. Ishida Europe shall not be liable for errors contained herein or for incidental or consequential damages in connection with the furnishing, performance or use of this material.

- (\*1) Except the cooling unit.

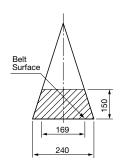
  (\*2) This dimension shall be applied in case of 900mm belt height.

  (\*3) Other heights optional.

- (\*4) In the case where higher weight or speed options are selected other specifications may vary.
  (\*5) This dimension should be followed under Snap-Mode only. In case of Bulk-Mode, not applied.
  (\*6) There are cases that input voltage is fixed depending on integrated rejector unit or optional unit. 450W is applied where there is no specific ancillary.



## Ishida Global standard X-ray series



#### Inspection area

The figures show the permissible inspection range. Portions of the product which are not within the shaded area are not irradiated.

Product Size (mm)			
Width			
240			
232			
225			
217			
210			
202			
195			
188			
180			
173			
165			
158			
150			
143			
136			
128			

(\*1) The inspection width against the height is approximate value.

#### Ishida X-ray integrated solutions

Our systems are ergonomically designed, from the reject bin position to the different types of reject units, to be easily integrated into your production line without disruption.

#### Benefits of an X-ray inspection system

X-ray inspection has several key benefits, especially for food producers, that are fundamentally linked to safety and quality:

#### **Brand protection**

▲ Customers will trust the product

#### **Food safety**

▲ The food is free of foreign bodies and safe to eat

## Cost savings due to no product recalls and customer complaints

▲ Fewer recalls and customer complaints lead to less fines

#### Can do much more than just finding foreign bodies:

- ▲ Counting components
- ▲ Weight estimation
- ▲ Checking fill level
- ▲ Detecting flaws such as missing or broken items
- ▲ Measuring product size
- ▲ Sealing control

All these functions in one machine lead to a cost-effective and efficient performance



#### ISHIDA EUROPE LIMITED

Kettles Wood Drive Woodgate Business Park Birmingham B32 3DB

United Kingdom

Tel: +44 (0)121 607 7700 Fax: +44 (0)121 607 7888 info@ishidaeurope.com

#### ISHIDA CZECH REPUBLIC

Tel: +420 317 844 059 Fax: +420 317 844 052 info@ishidaeurope.cz

#### ISHIDA ROMANIA

Tel: +40 (0)21 589 73 52 Fax: +40 (0)21 310 34 22 info@ishidaeurope.ro

#### ISHIDA FRANCE

Tel: +33 (0)1 48 63 83 83 Fax: +33 (0)1 48 63 24 29 info@ishidaeurope.fr

#### ISHIDA RUSSIA AND CIS

Tel: +7 499 272 05 36 Fax: +7 499 272 05 37 info@ishidaeurope.ru

#### ISHIDA GERMANY

Tel: +49 (0)791 945 160 Fax: +49 (0)791 945 1699 info@ishida.de

#### ISHIDA SOUTH AFRICA

Tel: +27 (0)11 976 2010 Fax: +27 (0)11 976 2012 info@ishidaeurope.com

#### ISHIDA MIDDLE EAST

Tel: +971 (0)4 299 1933 Fax: +971 (0)4 299 1955 ishida@ishida.ae

#### ISHIDA SWITZERLAND

Tel: +41 (0)41 799 7999 Fax: +41 (0)41 790 3927 info@ishida.ch

#### ISHIDA NETHERLANDS

Tel: +31 (0)499 39 3675 Fax: +31 (0)499 39 1887 info@ishida.nl